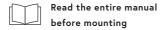
## FUN 2TA & 2TM Assembly Instruction



## Before you get started



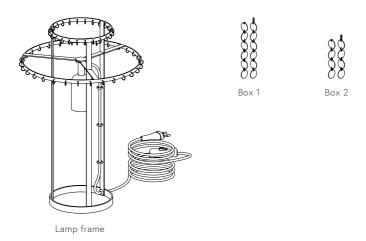
Recommendation: The chains in the box are not the same length, so it is important that you alternate between the two lengths.

Maintenance: Clean with a soft cloth, warm water and a mild detergent.

Do NOT use any abrasive materials.

Light source: To achieve a bright, warm and clean light we recommend a light source with the following: 800+ lumens, 2700 Kelvin, CRI90+

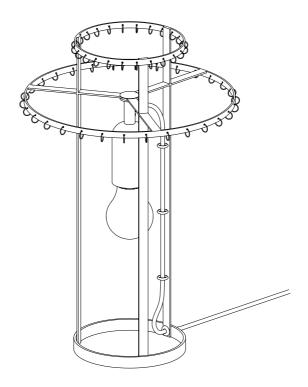
## Box contains:



## You will also need:

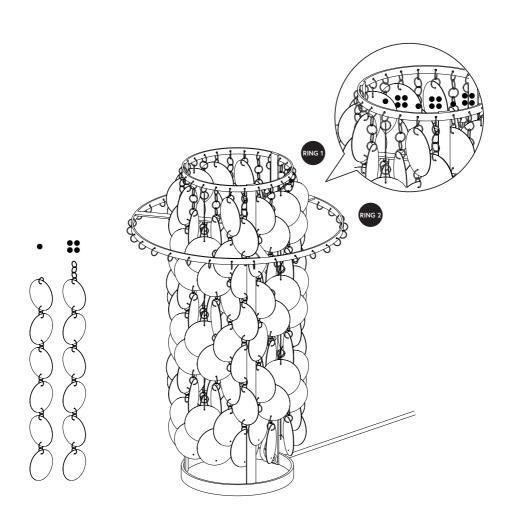


EU: E27, max. 60W US: E26, max. 60W



Open the box Ring 1.

Now alternately place the shells with one- and four rings on ring 1.



Open the box Ring 2.
Now alternately place the shells with one- and four rings on ring 2.

