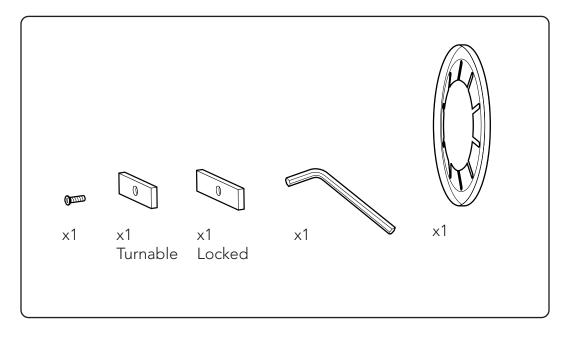
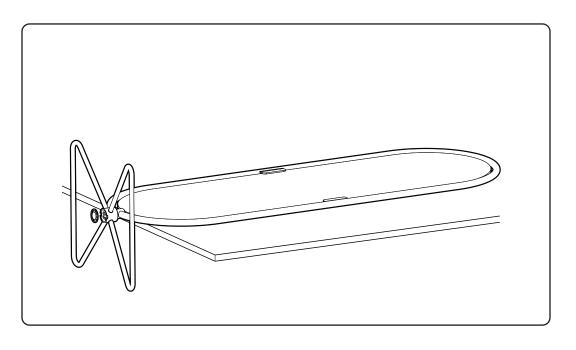
ASSEMBLY INSTRUCTIONS

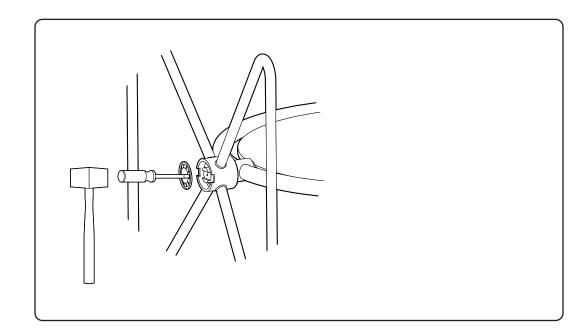
SYSTEM 1 2 3 Rack

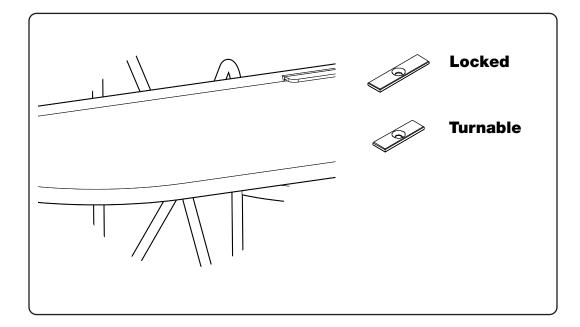
Design by VERNER PANTON

VERPAN









Maintenance of System 1 2 3 Rack:

Base: Wipe off surfaces with a damp cloth. Grease stains can be removed with soapy water. Do not use abrasive cloth or substances as it will scratch the surface.

Δ

VERPAN

VERPAN A/S Egeskovvej 29 8700 Horsens Denmark

www.verpan.com info@verpan.com