

# WELLE 1 1969

## Description

Low lounge seating landscape consisting of six different units. Works well in pairs or triplets and randomly mixed.

## Material

Frame in FSC certified plywood. HR foam (Cal 117) as standard. CMHR foam (CRIB 5) upon request.

## **Product dimensions**

L: 162 cm (63.8") H: 102 cm (40.2") W: 50 cm (19.7")

## Certifications

Contract standard


## Box dimensions

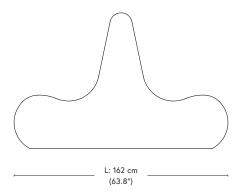
 $167 \times 55 \times 109$  cm  $(65.7 \times 42.9 \times 21.6)$ 

## Weight

25 kg / 30,42 kg incl. packaging

# Upholstery





# WELLE 2 1969

# Description

Low lounge seating landscape consisting of six different units. Works well in pairs or triplets and randomly mixed.

## Material

Frame in FSC certified plywood. HR foam (Cal 117) as standard. CMHR foam (CRIB 5) upon request.

## **Product dimensions**

L: 108 cm (42.5") H: 80 cm (31.5") W: 50 cm (19.7")

## Certifications

Contract standard

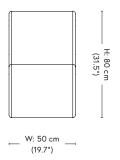
## Box dimensions

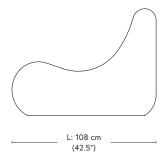
 $113 \times 55 \times 86 \text{ cm} (44.4 \times 33.8 \times 21.6)$ 

## Weight

15 kg / 18,56 kg incl. packaging

# Upholstery





# WELLE 3 1969

# Description

Low lounge seating landscape consisting of six different units. Works well in pairs or triplets and randomly mixed.

## Material

Frame in FSC certified plywood. HR foam (Cal 117) as standard. CMHR foam (CRIB 5) upon request.

## **Product dimensions**

L: 240 cm (94.5") H: 70 cm (31.5") W: 50 cm (19.7")

## Certifications

Contract standard

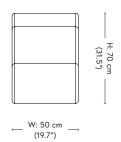
## Box dimensions

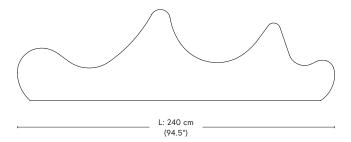
 $243 \times 74 \times 54$  cm (95.7 × 29.1 × 21.2")

## Weight

25 kg / 30,67 kg incl. packaging

# Upholstery





# WELLE 4 1969

# Description

Low lounge seating landscape consisting of six different units. Works well in pairs or triplets and randomly mixed.

## Material

Frame in FSC certified plywood. HR foam (Cal 117) as standard. CMHR foam (CRIB 5) upon request.

# **Product dimensions**

L: 140 cm (55.1") H: 63 cm (24.8") W: 50 cm (19.7")

## Certifications

Contract standard

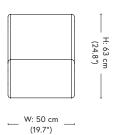
## Box dimensions

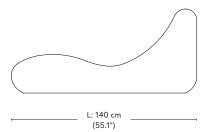
 $144 \times 69 \times 55$  cm  $(56.7 \times 27.1 \times 21.6")$ 

## Weight

15 kg / 18,69 kg incl. packaging

# Upholstery





# WELLE 5 1969

## Description

Low lounge seating landscape consisting of six different units. Works well in pairs or triplets and randomly mixed.

## Material

Frame in FSC certified plywood. HR foam (Cal 117) as standard. CMHR foam (CRIB 5) upon request.

## **Product dimensions**

L: 108 cm (42.5") H: 40 cm (15.7") W: 50 cm (19.7")

## Certifications

Contract standard

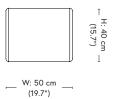
## Box dimensions

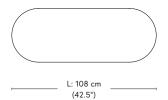
 $112 \times 46 \times 55$  cm  $(44 \times 18.1 \times 21.6)$ 

## Weight

10 kg / 13,45 kg incl. packaging

# Upholstery





# WELLE 6 1969

## Description

Low lounge seating landscape consisting of six different units. Works well in pairs or triplets and randomly mixed.

## Material

Frame in FSC certified plywood. HR foam (Cal 117) as standard. CMHR foam (CRIB 5) upon request.

## **Product dimensions**

L: 54 cm (21.3") H: 40 cm (15.7") W: 50 cm (19.7")

## Certifications

Contract standard

## Box dimensions

 $59 \times 46 \times 55$  cm (23.2 × 18.1 × 21.6")

## Weight

10 kg / 7,71 kg incl. packaging

# Upholstery

