NELSON SAUCER BUBBLE PENDANT

PRODUCT FACT SHEET





NELSON SAUCER BUBBLE PENDANT

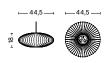
DESIGN FOR HERMAN MILLER, AVAILABLE FROM HAY, 1947

Designed by pioneering American designer George Nelson in 1947, and first produced in 1952, the Bubble Lamp signaled a revolution in the Modernist lighting industry. Available in an assortment of organic sizes and shapes, these elegant orbs were inspired by a set of silk-covered Swedish pendant lamps Nelson wanted for his office, but found to be too expensive. Employing the resourcefulness that characterized his working process, he decided to use a self-webbing plastic spray developed by the U.S. military, and applied it over a lightweight, rounded-steel frame to produce these soft, glowing fixtures. The Nelson Saucer Bubble Pendant's wide surface area diffuses soft light into any interior. It comes with a steel ceiling plate, which allows it to delicately float overhead.

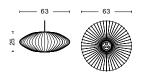
HIGHLIGHTS

- ·Part of a progressive and technologically advanced lighting collection.
- · A family of refined pendants.
- ·CE approved.
- · Designed for use with a replaceable standard retro fit LED dimmable bulb.
- · Suitable for both private and office environments.

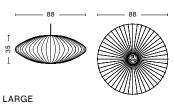
DIMENSIONS



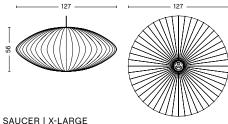
SMALL DIAMETER 44,5 CM HEIGHT 18 CM



MEDIUM DIAMETER 63 CM HEIGHT 25 CM



DIAMETER 88 CM HEIGHT 35 CM



SAUCER | X-LARGE DIAMETER 127 CM HEIGHT 56 CM

MATERIALS

SHADE Webbing polymer. FRAME TOP & BOTTOM RING Coated and brushed metal and nickel.

CORD

White PVC insulation.

All Bubble Lamp models have a steel-wire skeleton on the interior which is spray coated with the translucent plastic polymer resulting in a lamp that is both opaque and transparent as it glows.

COLOUR & FINISH

Please note that the colour codes are indicative.



NELSON SAUCER BUBBLE PENDANT SMALL

TECHNICAL SPECIFICATIONS

RECOMMENDED LIGHT SOURCE*	POWER (WATTS)	DIMMABLE	POWER SUPPLY	CORD LENGTH	SWITCH
LED E27 (A15)	5-8W	Yes**	220-240V AC at 50/60Hz	300 cm	No

^{*}Bulp not included

TEST SPECIFICATIONS*

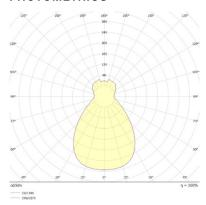
FLUX (LUMENS)

CCT (KELVIN) & CRI (1-100)

500-800m

The levels will vary depending on the type of bulb used in the lamp.

PHOTOMETRICS



NELSON SAUCER BUBBLE PENDANT MEDIUM

TECHNICAL SPECIFICATIONS

RECOMMENDED LIGHT SOURCE*	POWER (WATTS)	DIMMABLE	POWER SUPPLY	CORD LENGTH	SWITCH	
LED E27 (A19)	10-13W	Yes**	220-240V AC at 50/60Hz	300 cm	No	

^{*}Bulp not included

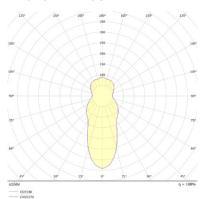
TEST SPECIFICATIONS*

FLUX (LUMENS)

CCT (KELVIN) & CRI (1-100)

The levels will vary depending on the type of bulb used in the lamp.

PHOTOMETRICS



^{**}If used in conjunction with a wall mounted dimmer and suitable LED bulb. Hardwiring required.

^{*}Photometrics and the specification shown is taken using the recommended LED bulbs fitted in the production luminaire.

 $[\]hbox{** If used in conjunction with a wall mounted dimmer and suitable LED bulb. Hardwiring required.}$

^{*}Photometrics and the specification shown is taken using the recommended LED bulbs fitted in the production luminaire.

NELSON SAUCER BUBBLE PENDANT LARGE

TECHNICAL SPECIFICATIONS

RECOMMENDED LIGHT SOURCE*	POWER (WATTS)	DIMMABLE	POWER SUPPLY	CORD LENGTH	SWITCH
LED E27 (A21 or G30)	10-13W	Yes**	220-240V AC at 50/60Hz	300 cm	No

^{*}Bulp not included

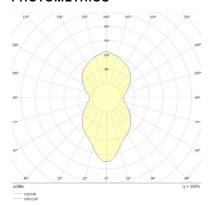
TEST SPECIFICATIONS*

FLUX (LUMENS)

CCT (KELVIN) & CRI (1-100)

The levels will vary depending on the type of bulb used in the lamp.

PHOTOMETRICS



NELSON SAUCER BUBBLE PENDANT X-LARGE

TECHNICAL SPECIFICATIONS

RECOMMENDED LIGHT SOURCE*	POWER (WATTS)	DIMMABLE	POWER SUPPLY	CORD LENGTH	SWITCH
LED E27 (A19)	10-13W	Yes**	220-240V AC at 50/60Hz	300 cm	No

^{*}Bulp not included

TEST SPECIFICATIONS*

FLUX (LUMENS)

CCT (KELVIN) & CRI (1-100)

1000-1500m

The levels will vary depending on the type of bulb used in the lamp.

^{**}If used in conjunction with a wall mounted dimmer and suitable LED bulb. Hardwiring required.

^{*}Photometrics and the specification shown is taken using the recommended LED bulbs fitted in the production luminaire.

^{**}If used in conjunction with a wall mounted dimmer and suitable LED bulb. Hardwiring required.

^{*}Photometrics and the specification shown is taken using the recommended LED bulbs fitted in the production luminaire.

CERTIFICATES

CE APPROVED

This product has been assessed and complies with the essential requirements of the relevant European directives.

LED (€ IP20 □

Tested according to the following european EN IEC standards which relate specifically to electrical lighting products including

- EN 60598-2-4:1997 (portable luminaires)
- ·EN 60598-1:2015 (general requirements)

COUNTRY OF ORIGIN

USA

DOWNLOADS

Packshots and lifestyle photos, 2D / 3D files, care and maintenance, instructions, test certificates, product fact sheets, and product presentations are available in our Digital Library at hay.com.

LINK TO DIGITAL LIBRARY